

WELCOME

Port Of
South Louisiana
TRANSPORTATION CENTER OF THE AMERICAS



Commissioners



D. Paul **Robichaux** *CHAIRMAN*



Judy **Songy** *VICE CHAIRWOMAN*



P. Joey **Murray III** *TREASURER*















Louis Joseph VICE PRESIDENT



Robbie **LeBlanc** *VICE PRESIDENT*



Katie **Klibert** *VICE PRESIDENT*



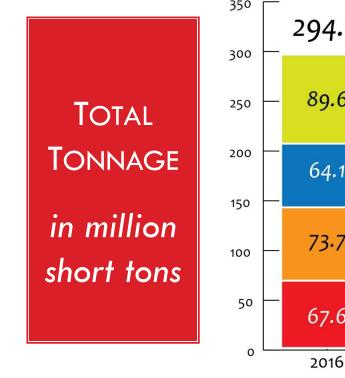
Port Tonnage

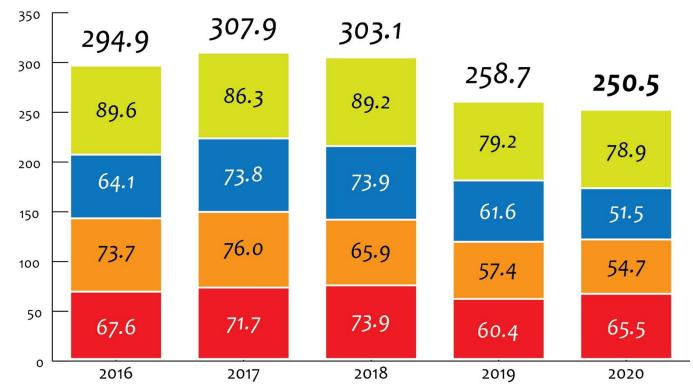














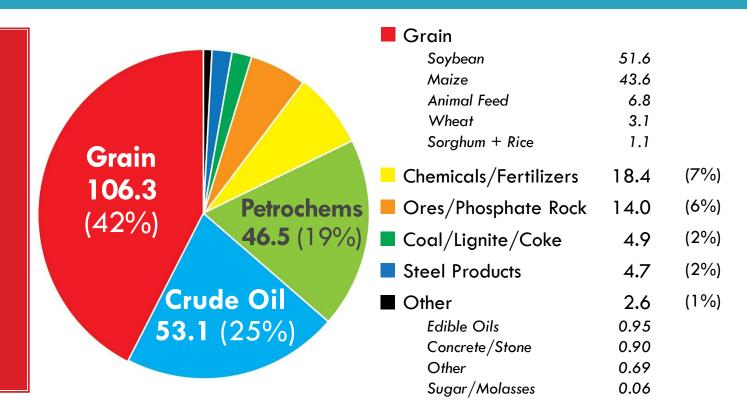
Commodities Breakdown

2020

250.5M short tons

Vessels: **3,642**

Barges: **56,201**





Grain Facilities

GRAIN ELEVATORS (7) - 106.3M SHORT TONS

Zen-Noh Grain

Cargill

ADM – Destrehan

Bunge North American

ADM - Reserve

ADM - Ama

ADM - Paulina



Oil Refineries/Storage

OIL REFINERIES (3) - 1,169M BARRELS/DAY

Marathon Petroleum

Shell - Norco

Valero – St. Charles

OIL STORAGE (9) - 82.3M BARRELS

Marathon Petroleum

Shell - Norco

Valero – St. Charles

Ergon

IMTT

LOCAP

NuStar

MPLX [Marathon]

Plains All American



Top Trading Partners (2020)

EXPORTS	IMPORTS
China — 5.9M st grain (soybean)	Jamaica — 4.0M st ores/phosphates
Japan — 2.3M st grain (corn); crude	Brazil — 2.5M st steel; crude; misc. cargo
Mexico — 1.7M st grain (corn); petrochemicals	Peru — 1.4M st ores/phosphates; petrochemicals
Colombia — 1.5M st grain (corn); crude	Mexico — 1.1M st crude; petrochemicals
Egypt — 941K st grain (soybean); coal	Costa Rica — 858KM st ores/phosphates



MS River Shipping Channel Dredging, South LA

In July 2020, Governor John Bel Edwards along with Louisiana Department of Transportation and the U.S. Army Corps of Engineers signed the Project Partnership Agreement to deepen the Mississippi river from Baton Rouge to the Gulf of Mexico. The project will deepen the lower portion of the Mississippi River from 45 feet to 50 feet, which will provide the depth needed for larger vessels to access ports at Plaquemines, New Orleans, South Louisiana and Baton Rouge.



Jobs: 200 Direct

TENANTS

Evonik

NATCO Food Service

Barton Mines

Baumer Foods

Associated Terminals

LaFargeHolcim

ADM

CRC

Pinnacle Polymers

Globalplex =

315

Globalplex Intermodal Terminal (335 Acres)

Jobs at

- Bulk cargo dock; general cargo dock w/adjacent finger pier; over 716K sq.ft. covered storage; 177K sq.ft. open storage; 130-acre certified site
- Stevedoring Firm: Associated Terminals

Runway 5,100'x75'

Hangar 6,300 sq.ft.

> FBO Services





Port of South LA Executive Regional Airport

Jet-A & AvGas Fuel FAA AWOS Video Surveillance







2,000 SqFt.;
Built to withstand
150 mile-per-hour
winds

Outfitted w/stateof-the-art comm & surveillance equipment

Linked to federal, state, & local emergency response agencies



Marine Security Operations Center (MSOC)

Command/control center for emergency management; Linked to MSOCs of all MS River deep-water ports



Economic Impact of the Port of South Louisiana

	REGIONAL	LOUISIANA
New Business Sales	\$ 14.4B	\$ 19.9B
Earnings	\$ 1.8B	\$ 4.4B
Employment	30,180 (6 in 10)	83,409 (1 in 25)
# Jobs at Globalplex = 315		
Tax Revenue	\$ 72.5M	\$ 310.5M
	Loren C. Scot	t & Associates, Inc., 2015



Port Benefits



INDUSTRIAL REVENUE BOND FINANCING

Taxable and tax-exempt bonds to assist new industrial facilities

FOREIGN TRADE ZONE (FTZ) #124

Operator of the most active trade zone in America





PROFESSIONAL LOCATION ASSISTANCE

Includes the use of in-house GIS

MARITIME SECURITY AND FIRE PROTECTION

Round-the-clock emergency response division





State of the Port

ON-GOING ISSUES: High water, tariff issues, Covid-19, Hurricane Ida

HURRICANE IDA:

DAMAGES

Almost every building sustained some damage (est. at \$10-\$12 million)

DIAGNOSIS

The good news is that nothing was destroyed; damage is fixable

PROGNOSIS

We have been in operation in spite of damages; repairs are on-going



SUPPORT YOUR PORT!